LED PANEL LIGHT

60x60 Panel

5 YEAR

WARRANTY

LED Panel Light

Our LED panels illuminate the

efficiently, with better quality of

room immediately, spreading light

This is a good alternative to grille lights and fluorescent tube grids

in offices and commercial

LISTED

Recessed Moun

Drop ceiling

F

RoHS

Hanging Mount

Office

IP20

RATING

light.

buildings.

Square 600x600mm panels are an ideal retrofit for fluorescent 2ft quad grids, 600x1200mm rectangular panels can replace fluorescent 4ft quads, 1200x300mm panels can replace fluorescent 4ft twins, and the Round LED Panels come in a variety of sizes to replace CFL

Note

The Brand of LED and Driver can be customized due to client's request 60x60, 120x60, 120x30 panel each has back-lit and edge-lit type The feature of Emergency is not in standard specifications, please advice if the function is required We suggest choosing recommended light distributions unless you know how to select it for certain lighting application



Partner with

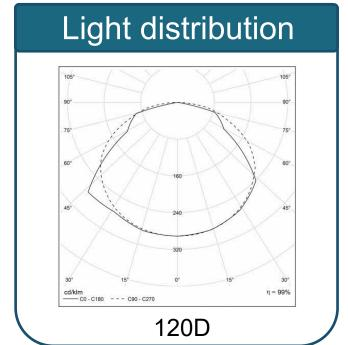
UMILEDS

三安光电

INVENTR@NICS 英乙特电子

A





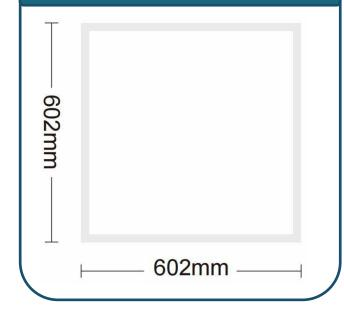


Mo	odel	System Power	Lumen Output	ССТ	Voltage	Size	Descriptions
60x60 Panel)x60	30W	3600lm	35K 3500K 40K 4000K 50K 5000K 5700K 57K	100-277VAC	602x602mm	 Dimming available Aluminum frame PMMA cover
	anel	40W	4800lm				 Emergency function optional if requires 5 year warranty



LED PANEL LIGHT

Lamp size



View of Edge-lit & Back-lit

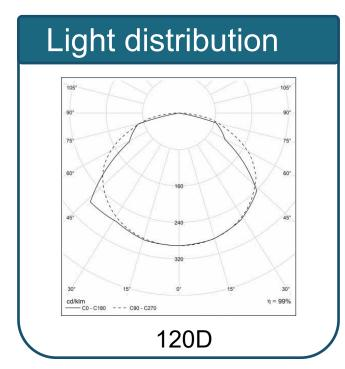


LED PANEL LIGHT

120x60 Panel











Model	System Power	Lumen Output	ССТ	Voltage	Size	Descriptions
	30W	3600lm	35K 3500K 40K 4000K 5000K 5700K 57K	100-277VAC	1209x602mm	 Dimming available Aluminum frame PMMA cover Emergency function optional if requires
120x60 Panel	40W	4800lm				
	50W	6000lm				• 5 year warranty

Note

The Brand of LED and Driver can be customized due to client's request 60x60, 120x60, 120x30 panel each has back-lit and edge-lit type The feature of Emergency is not in standard specifications, please advice if the function is required We suggest choosing recommended light distributions unless you know how to select it for certain lighting application

5 YEAR

LED Panel Light

Our LED panels illuminate the room immediately, spreading light efficiently, with better quality of light.

This is a good alternative to grille lights and fluorescent tube grids in offices and commercial buildings.

Square 600x600mm panels are an ideal retrofit for fluorescent 2ft quad grids, 600x1200mm rectangular panels can replace fluorescent 4ft quads, 1200x300mm panels can replace fluorescent 4ft twins, and the Round LED Panels come in a variety of sizes to replace CFL

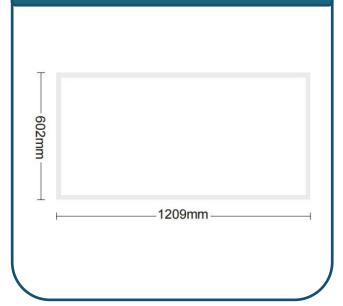


DUSTRIAL

LED PANEL LIGHT

LED PANEL LIGHT

Lamp size



View of Edge-lit & Back-lit



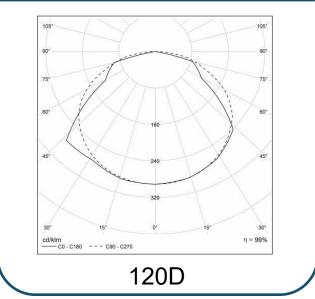
1	,	
1 -		1
# _		1
1 1 1 1 1		
		- 1
2		
2		
1000		
717		
		2.1
-		

LED PANEL LIGHT











Model	System Power	Lumen Output	ССТ	Voltage	Size	Descriptions
120x30	30W	3600lm	35K 3500K 40K 4000K	100-277VAC	1209x298mm	 Dimming available Aluminum frame PMMA cover
Panel	40W	4800lm	50K 5000K 5700K 57K			 Emergency function optional if requires 5 year warranty

Note

The Brand of LED and Driver can be customized due to client's request 60x60, 120x60, 120x30 panel each has back-lit and edge-lit type The feature of Emergency is not in standard specifications, please advice if the function is required. We suggest choosing recommended light distributions unless you know how to select it for certain lighting application

120x30

5 YEAR

WARRANTY

LED Panel Light

Our LED panels illuminate the room immediately, spreading light efficiently, with better quality of light.

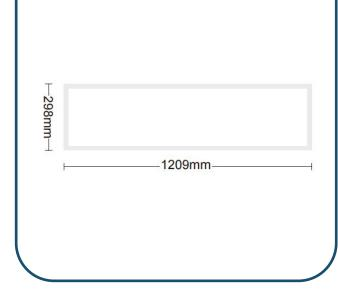
This is a good alternative to grille lights and fluorescent tube grids in offices and commercial buildings.

Square 600x600mm panels are an ideal retrofit for fluorescent 2ft quad grids, 600x1200mm rectangular panels can replace fluorescent 4ft quads, 1200x300mm panels can replace fluorescent 4ft twins, and the Round LED Panels come in a variety of sizes to replace CFL



LED PANEL LIGHT

Lamp size



LED FLOOD LIGHT LIGHT **INDUSTRIAL** LED LANDSCAPE

LED STREET LIGH